

Phone: 316-337-6200 Fax: 316-337-6211 http://kcc.ks.gov/

Laura Kelly, Governor

Susan K. Duffy, Chair Dwight D. Keen, Commissioner Andrew J. French, Commissioner

## Before the Standing House Committee on Water March 9, 2023 218-N 9:00 a.m.

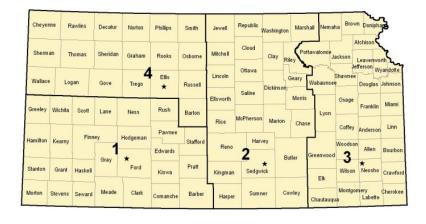
# Informational Briefing on Abandoned Wells

Ryan A. Hoffman, Director, Conservation Division, Kansas Corporation Commission

Chair Minnix, Vice Chair Howerton, and Ranking Minority Member Vaughan, thank you for the opportunity to speak with you today regarding abandoned wells and the efforts of the KCC to address the issue.

### **State Program**

- 1. Background
  - a. Statutory plugging program created by the Kansas Legislature in 1995
  - b. Two Separate Funds
    - i. Legacy wells drilled prior to July 1, 1995
      - 1. Funding sources:
        - a. SGF
        - b. Water Plan
        - c. Conservation Fee Fund, and
        - d. ½ of Kansas' Federal Mineral Royalty
    - ii. Assurance wells drilled after July 1, 1995
      - 1. Funding Source:
        - a. Fees associated with operator licensure
  - c. More than 10,000 wells were plugged statewide under this structure



## 2. Current Program

- a. House Bill 2022 (2021) and House Bill 2591 (2022) combined the funds into one with the licensure and royalty payments as the funding sources
- b. Abandoned Well and Site Remediation Fund balance as of 032/07/2023 was \$5,469,870.80

Fiscal Year 2023 State Abandoned Well Plugging & Site Remediation Program									
WELL PLUGGING									
	Wells Encumbered for Plugging	Wells Plugged	Encumbered		E	xpenditures	Remaining Encumbrance		
District #1	0	0	\$	-	\$		\$ -		
District #2	5	5	\$	154,405.32	\$ 101,077.80		\$	53,327.52	
District #3	68	61	\$	642,605.66	\$	374,908.00	\$	267,697.66	
District #4	0	0	\$	-	\$ -		\$	-	
Statewide	73	66	\$ 797,010.98		\$	475,985.80	\$	321,025.18	
SITE REMEDIATION									
		Wells Worked	Ι	Encumbered		Expenditures	Remaining Encumbrance		
District #3	KSA 55-180b	47	\$	69,759.35	\$	10,240.09	\$	59,519.26	
District #1,#2, & #4	Sole Source	5	\$	4,515.00	\$	2,234.75	\$	2,280.25	
Statewide		52	\$	74,274.35	\$	12,474.84	\$	61,799.51	
COMBIN	\$	871,285.33	\$	488,460.64	\$	382,824.69			

Cost per well											
		FY 2018		FY 2019	FY 2020		FY 2021		FY 2022		FY 2023
District #1	\$	-	\$	13,985.63	\$	14,882.58	\$	15,077.42	\$	16,051.98	0
District #2	\$	5,930.62	\$	15,349.18	\$	13,189.58	\$	14,756.11	\$	10,284.93	\$ 20,215.56
District #3	\$	3,454.81	\$	4,077.32	\$	3,346.96	\$	3,611.63	\$	6,184.45	\$ 6,146.03
District #4	\$	25,055.85	\$	12,514.81	\$	13,598.92	\$	14,073.65	\$	13,900.80	0
Statewide	\$	3,800.78	\$	5,517.83	\$	5,887.20	\$	6,742.46	\$	7,049.20	\$ 7,211.91

- c. New State Program Contract
  - i. Combining all four (4) district contracts into one (1) All State Plugging Contract for a two-year term
  - ii. Three contractor meetings statewide
    - 1. Meeting Attendees:
      - a. 58 individuals attendees
      - b. 35 contractor companies
  - iii. Informational Email:
    - 1. 57 contractor companies
  - iv. All State Abandoned Well Plugging Contract currently out for bid with a close date of March 27, 2023
- d. New Website
- e. Purple Wave Salvage Auctions

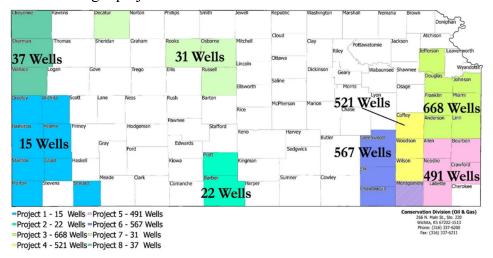
#### **Federal Plugging Program**

- 1. IIJA or BIL contains \$4.275 B to address orphaned well plugging
  - a. Initial Grants \$775 M
  - b. Formula Grants \$2 B
  - c. Performance Grants \$1.5 B
- 2. Distinctions between Federal and State lands
- 3. Federal Plugging Money uses:
  - a. Plug or remediate wells
  - b. Identify orphaned wells
  - c. Prioritize/rank orphaned wells
  - d. Publish information on website
  - e. Measure and track emissions and contamination
  - f. Remediate soil/habitat
  - g. Remove infrastructure
  - h. Environmental justice
- 4. Generally
  - a. Up to 10% of grants for administrative purposes -349(c)(2)(B)
  - b. States can use their own definitions and procedures for plugging and remediation 349(a)(5) and 349(c)(4)(B)
  - c. Secretary of Interior has limited discretion in administering the grants 349 (c)(3)(B), (4)(C), and (5)(C)
  - d. Davis-Bacon Act applies
- 5. Performance Grants aka Regulatory Improvement Grants Sec 349(c)(5)
  - a. Strengthening regulatory plugging standards and procedures
  - b. Reducing future orphaned well burdens
    - i. "financial assurance reform, alternative funding mechanisms for orphaned well programs, and reforms to programs relating to well transfer or temporary abandonment"
  - c. Have a 10-year lookback period so states can account for recent actions but...
  - d. Also has a 10-year clawback period if the state enacts a law or regulation that would make it ineligible to apply the first time
  - e. Up to \$20 M per state
  - f. Matching Grant
    - i. Up to \$30 M during FY 2022 2031
    - ii. Avg. annual state plugging expense (2010 2019) Amount state certifies it will spend during FY
- 6. Initial Grants two types
  - a. \$25 M Initial Grant all states are eligible
    - i. Request for funding must be submitted within 180 days after enactment (<u>Friday 5/13/2022</u>)

- ii. State will "obligate" 90% of the funds within 90 days
- iii. 10% of grant can be used for administrative costs
- iv. Funds must be distributed to state within 30 days of request\*
- v. State must return "unobligated" funds one year after receipt\*
- vi. State must report to Secretary 15 months after receipt how the funds were used\*

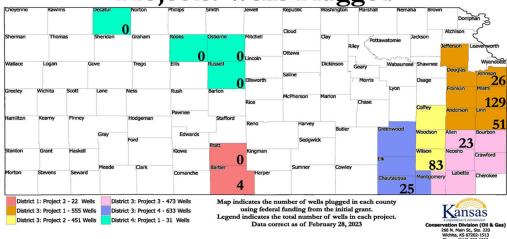
#### b. \$5 M Initial Grant

- i. No timeframe for request or obligation requirement (9/30/2030)
- ii. Not subject to the 10% administrative costs limitation
- iii. Still subject to the bullets with an \* above
- c. KCC applied for and received the \$25 M Initial Grant
  - i. Bid eight projects



ii. Received bids on six projects and plugging began week of 01/16/2023

Kansas' Federal Initial Grant Plugging
Projects: Wells Plugged



State of Kansas Abandoned Well Plugging • Federal Program							
Federal Initial Grant							
(EVT0008814)							
Initial Funds Available TOTAL	\$25,000,000.00						
	AMOUNTE						
INITIAL ESTIMATED	AMIOUNIS						
Initial Estimated TOTAL Wells	2165						
Initial Estimated TOTAL Projects Cost	\$24,862,078.74						
WELLS PLUGGED (as of 02.28.2023)							
TOTAL Wells	341						
TOTAL Cost	\$3,386,350.00						
INVOICED (PAID) AMOUNTS (as of 02.28.2023)							
TOTAL Invoiced (Paid) Wells	264						
TOTAL Invoiced (Paid) Project Cost	\$2,629,900.00						

#### 7. Formula Grants

- a. Formula has three variables:
  - i. Number of "documented" abandoned wells;
  - ii. Cost to plug abandoned wells; and
  - iii. Job losses in the oil and gas sector
- b. State must file notice of intent to apply within 45 days
- c. 75 days after enactment, Secretary must publish amount state is eligible to receive
- d. Secretary must issue funds within 60 days of receiving a complete application
- e. Application period is open-ended (9/30/2030)
- f. Funds must be used within five years or returned
- g. Kansas' Notice of Intent to Apply for Funding Submitted 12/2021
  - i. 5,477 "documented" abandoned wells
  - ii. Estimated plugging cost of \$35,765,916.69\*
  - iii. 401 jobs lost (8.4%) Kansas Bureau of Labor Statistics data through June 2021
- h. Actual Formula Grant Award
  - i. \$33.6 M "awarded"
    - 1. \$8.722 M available in Phase 1?
  - ii. DOI will decide if adjustments are necessary to remaining formula amounts for Phase 2 when more data is available?
- i. DOI provided "Draft Guidance" on January 30, 2023
- j. KCC will provide written comments on Draft Guidance by March 24, 2023 deadline